

# XEVC-0511-EZRM

Model CHEFTOP MIND.Maps<sup>™</sup> ZERO COUNTERTOP

Project	
Item	
Quantity	
Date	

- Combi steamer
- Hinged left (right hand door)
- Electric
- 5 trays GN 1/1

# · Control panel with 7-segment display

# DESCRIPTION

Concrete, robust and easy to use combi oven, ideal for handling traditional cooking processes (steaming, roasting and browning). It uses the STEAM.Plus technology to steam food and the AIR.Plus technology to distribute heat throughout the cooking chamber, ensuring uniformity and fast cooking times. Ideal for kitchens looking for maximum results, with minimum investments.



# STANDARD COOKING FEATURES

### Manual cooking

- Temperature: 30 °C 260 °C
- Up to 3 cooking steps

#### Programs

- 12 quick programs
- · Store up to 99 programs

### STANDARD TECHNICAL FEATURES

- · Cooking chamber in high-resistance AISI 304 stainless steel with rounded edges Double glass
- Cooking chamber lighting through LED lights embedded in the door
- Tray supports with anti-tipping system
- 2-speed fan system and high-performance circular resistance

# ADVANCED AND AUTOMATIC COOKING **FEATURES**

### **Unox Intensive Cooking**

- DRY.Plus: extracts humidity from the cooking chamber
- STEAM.Plus: creates instant humidity starting from 35 °C
- AIR.Plus: multiple fans with reverse gear and 2 speed settings

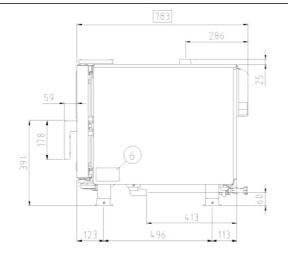
### **APP & WEB SERVICES**

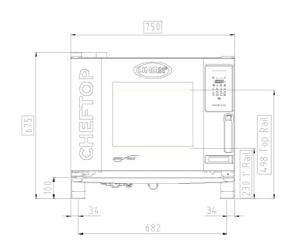
- Data Driven Cooking app & webapp
- Top Training app
- Combi guru App

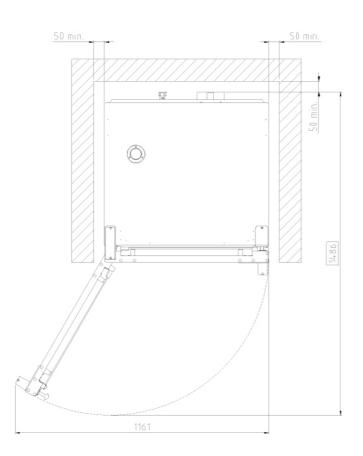
We reserve the right to make technical improvements - 20/8/2020

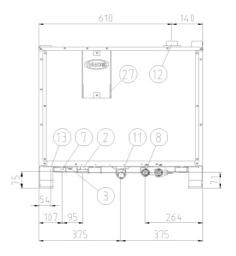


# XEVC-0511-EZRM









# **DIMENSIONS AND WEIGHT**

Width	750 mm
Depth	783 mm
Height	675 mm
Net Weight	61 kg
Pan spacing	67 mm

# **CONNECTION POSITIONS**

2	Terminal board power supply	10	Rotor.KLEAN™ connection
3	Unipotential terminal	11	Cavity drain pipe
6	Technical data plate	12	Hot fumes exhaust chimney
7	Safety thermostat	13	Accessories connection
8	3/4" Thread water inlet	27	Cooling air outlet

We reserve the right to make technical improvements - 20/8/2020



# XEVC-0511-EZRM

### **POWER SUPPLY**

### **STANDARD**

Voltage	380-415 V
Phase	3PH+N+PE
Frequency	50-60 Hz
Total power	9,3 kW
Maximum Amp Draw	14
Required breaker size*	16 A
Power cable requirement	H07RN-F 5G 2.5 mm <sup>2</sup>
Cord diameter	14 mm
Plug	NOT INCLUDED

### **OPTION A**

Voltage	220-240 V
Phase	3PH+PE
Frequency	50-60 Hz
Total power	9,3 kW
Maximum Amp Draw	24 A
Required breaker size*	32 A
Power cable requirement	H07RN-F 4G 4 mm <sup>2</sup>
Cord diameter	15 mm
Plug	NOT INCLUDED

# **OPTION B** Voltage

Frequency 50-60 Hz   Total power 9,3 kW   Maximum Amp Draw 41 A   Required breaker size* 50 A   Power cable requirement H07RN-F 3G 10mm²   Cord diameter 21 mm   Plug NOT INCLUDED	Phase	3PH+PE
Maximum Amp Draw41 ARequired breaker size*50 APower cable requirementH07RN-F 3G 10mm²Cord diameter21 mm	Frequency	50-60 Hz
Required breaker size*50 APower cable requirementH07RN-F 3G 10mm²Cord diameter21 mm	Total power	9,3 kW
Power cable requirement H07RN-F 3G 10mm²   Cord diameter 21 mm	Maximum Amp Draw	41 A
Cord diameter 21 mm	Required breaker size*	50 A
	Power cable requirement	H07RN-F 3G 10mm <sup>2</sup>
Plug NOT INCLUDED	Cord diameter	21 mm
	Plug	NOT INCLUDED

220-240 V

### **ACCESSORIES**

- Cooking Essentials: special trays
- QUICK.Load and trolley system

# INSTALLATION REQUIREMENTS

Installations must comply with all local electrical systems, particularly as for minimum wire gauge required for field connection, hydraulic and ventilation supply. Exhaust and fume analysis must be performed in case of gas ovens.

### WATER SUPPLY

USING A WATER SUPPLY NOT MEETING UNOX'S MINIMUM WATER QUALITY STANDARDS WILL VOID ANY WARRANTY.

It is the responsibility of the purchaser to ensure that the incoming water supply is compliant with the specifications listed through adequate treatment measures.

	Drinking water inlet: 3/4" NPT*, line
Line pressure:	pressure: 22 to 87 psi; 1.5 to 6 Bar (29
	psi; 2 Bar recommended)

### Inflow water specifications

Free chlorine	≤ 0.1 ppm
Chloramine	≤ 0.1 ppm
pН	7 - 8.5
TDS	≤ 125 ppm
Electrical conductivity	≤ 1000 µS/cm

### Steam circuit: inflow water specifications

Total hardness (TH)	≤ 8 °dH (142 ppm)
Chlorides	≤ 25 ppm

To avoid the formation of limescale the incoming water must have total hardness ≤ 8°dH (142 ppm).

### Wash circuit: inflow water specifications

